



The ICAM ILS systems provide Air-sampling Smoke Detection solutions to meet the unique needs of numerous commercial and industrial applications. ILS systems are suitable for both medium sensitivity and multi-hole Class C applications.

# **How it Works**

The ILS systems actively draw air from the protected area through sampling holes in a pipe network. Sampled air is then filtered before being analyzed by medium sensitivity spot (point) detectors incorporated in the systems. Alarm states (Alert, Action or Fire) are reported by activating functional LEDs in the display and dry contact relays.

The systems utilize a high performance aspirator and software configurable flow monitoring circuitry. Air flow is displayed on a ten element bar graph that can be adjusted for high and low flow thresholds, and flow failure is reported as a device fault via dedicated fault relays.

# **Programming & Diagnostics**

The sensitivity thresholds for each of the three alarm levels, fan speed and flow sensitivity can be individually programmed. A USB interface provides a connection to a PC for system configuration. The ILS system can also be locally configured through an integrated programming interface.

### **Features**

- Single or dual channel smoke detection
- Air-sampling smoke detection
- Multiple detection strategies
- 100 m (328 ft) per sampling pipe
- Microprocessor controlled and programmed
- Highest fan capacity in its class
- · Integral display and programmer
- Field serviceable air filter
- Adjustable aspirator speed with airflow monitoring
- IP65 enclosure

## Listings/Approvals

- CE EMC and CPR
- NF-SSI (AFNOR)\*
- VdS
- EN54-20 Sensitivity (holes per pipe)
  - Class A 3 holes
  - Class B 6 holes
  - Class C 18 holes



<sup>\*</sup> For more information on the NF SSI mark (Fire Safety System), you can consult the AFNOR Certification website: www.marque-nf.com

# ILS-1 & ILS-2

# **Configuration Options & Detection Strategies**

The ILS system is available with one inlet pipe (ILS-1) or two inlet pipes (ILS-2), and can be fitted with one or two detectors per system. The available options for the ILS-1 and ILS-2 systems are:

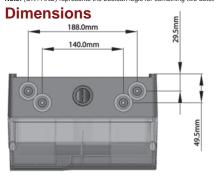
- ILS-1 system one or two spot (point) detectors
- ILS-2 system two spot (point) detectors

ILS-1 systems fitted with one spot (point) detector are capable of providing single area detection, but ILS-1 and ILS-2 systems fitted with two detectors can be configured for a number of detection strategies. The table below describes the possible detection strategies for ILS systems fitted with two spot (point) detectors.

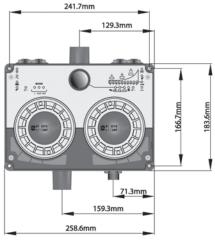
		ILS-1	ILS-2
Detection Strategy	Dual Addressable Areas		✓
	Redundancy*	√ (OR)	
	Coincident / Double-Knock †*	✓ (AND)	✓ (AND)


<sup>\*</sup> These are software programmable modes for an ILS-1 system fitted with two detectors

Note: (OR / AND) represents the boolean logic for combining two detectors to achieve detection strategy









# **Ordering Information**

Air-sampling Smoke Detector with 1 inlet Air-sampling Smoke Detector with 2 inlets ILS-1

ILS-2

## **Specifications**

#### Integrated detectors:

1 or 2 spot (point) detectors

# Supply Voltage:

24 VDC nominal (20 to 30 VDC)

#### Current:

300 mA (max)

### Dimensions (WHD):

259 mm x 184 mm x 166 mm (10.2 in. x 7.2 in. x 6.5 in.)

#### **Operating Conditions:**

Temperature:

Tested to: -10 to 55 °C

Recommended Detector Ambient:

0 to 38 °C

Sampled Air: -20 to 60 °C

Humidity: 10 to 95% RH (non-condensing)

#### Inlet Pipe Size:

Outer Diameter: 25 mm (1 in.) Inner Diameter: 21 mm (0.8 in.)

#### Sampling Network:

Pipe Length: 100 m (328 ft.) per inlet For VdS approved installations, please consult the manual

### IP Rating:

IP65

#### Filtration:

Serviceable filter External filter optional

### Flow Monitoring and Reporting:

High and Low adjustable

### Fan Control:

10 programmable speeds

#### Relays:

Contacts rated at 1A @ 30 VDC, NO/NC 3 relays for ILS-1:

Action, Fire, Fault

6 relays for ILS-2:

Detector 1 - Action, Fire, Fault Detector 2 - Action, Fire, Fault

### **Cable Termination:**

Power Supply:

18 AWG min. (16 x 0.25 mm dia.)

Field Connections:

11 AWG max. (2.5 mm dia.)

USB:

Standard USB cable for Type B USB connector

#### www xtralis com

UK and Europe +44 1442 242 330 The Americas +1 800 229 4434

Middle East +962 6 588 5622 Asia +86 21 5240 0077 Australia and New Zealand +61 3 9936 7000

The contents of this document are provided on an "as is" basis. No representation or warranty (either express or implied) is made as to the completeness, accuracy or reliability of the contents of this document. The manufacturer reserves the right to change designs or specifications without obligation and without further notice. Except as otherwise provided, all warranties, express or implied, including without limitation any implied warranties of merchantability and fitness for a particular purpose are expressly excluded. Xtralis, the Xtralis logo. The Sooner You Know, VESDA, ICAM, ECO, OSID, and Sensepoint are trademarks and/or registered trademarks of Xtralis and/or its subsidiaries in the United States and/or other countries. Other brand names mentioned herein are for identification purposes only and may be trademarks of their respective holder(s). Your use of this document does not constitute or create a licence or any other right to use the name and/or trademark and/or label.

This document is subject to copyright owned by Xtralis. You agree not to copy, communicate to the public, adapt, distribute, transfer, sell, modify or publish any contents of this document without the express prior written consent of Xtralis.



Doc. no. 16300 06. July 2019 Part no. 29509

<sup>†</sup> Subject to local codes and standards